

2019 PROFILE

# GLOBAL INSTITUTIONAL PROFILES PROJECT

**UNIVERSITY OF MONASTIR** 



Thank you for your continued participation and support of the Global Institutional Profiles Project!



#### **INTRODUCTION**

The Global Institutional Profiles Project creates accurate and comprehensive profiles of research institutions around the world.

With reliable and objective data on each institution, users of the data in these profiles and elsewhere are better equipped to:

- Validate and quantify executive and strategic decisions
- · Support marketing, publicity and other promotional efforts
- Supplement rankings and other assessment initiatives with additional indicators of excellence

By working closely with a multitude of personnel from universities and other related institutions around the world, we have been able to create the richest, clearest profiles to date—portraits of facts and figures on research activity, funding, students, and staff, supported by verifiable indicators from Clarivate Analytics.

#### **ABOUT THE REPORT**

This Profile supplements the Institutional Profiles data available in  $InCites^{TM}$  and is provided to organizations contributing to the institutional profiles project. It is based on data from three main sources: data provided by the institution directly to Clarivate Analytics data on the institution's publications and citations from Web of  $Science^{TM}$ ; and the results of the annual Academic Reputation Survey.

For more information please see: <a href="http://ips.clarivate.com/globalprofilesproject/">http://ips.clarivate.com/globalprofilesproject/</a>

Clarivate Analytics has conducted extensive validation of the data and applied powerful analytical techniques to interpret and present the data in a meaningful way.

This Profile and all data included herein may be used as a promotional and/or marketing device, as a management tool to be shared internally with colleagues for purposes of evaluation, or to provide institutional research executives with information on research performance. The information in this report may be used to assist students or faculty in the selection of your institution. You may use this report in the following ways:

- Post it on your institution's website (see below)
- Share with administrators at other institutions
- Submit with research assessments or government and funding proposals

Please note the data tables and individual performance results are the property of Clarivate Analytics. Use of any of the information must include the following notice: "Clarivate Analytics reserves all rights to the data and data should not be extracted, republished, redistributed or used for any commercial purpose."



#### **CONTACT INFORMATION**

University of Monastir Avenue Taher Hadded B.P 56 Monastir 5000 Tunisie Tunisia Tel: (+216) 73 462853 - 73 462907

URL: http://www.um.rnu.tn/
Email: um@um.rnu.tn

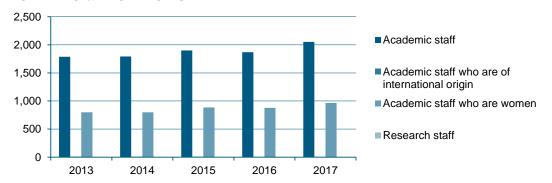
Facebook: www.facebook.com/monastir.university LinkedIn: https://www.linkedin.com/edu/school?id=17308

#### **BRIEF DESCRIPTION**

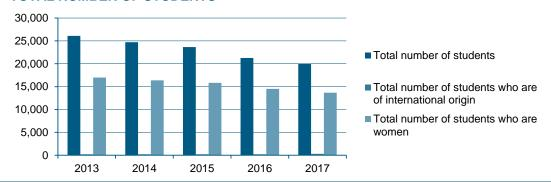
The University of Monastir (UM) is a public institution of higher education. It was founded in 2004 (according to "décret n° 2102 de l'année 2004". The UM is home to about 20000 students, 2050 academic lecturers, and 1000 administrative and support staff. The University of Monastir offers many programs from a wide range of subjects at undergraduate and postgraduate levels. The main activities of UM are related to higher education learning and research in many fields. It counts about 47 research structures, research and 4 doctoral schools which carry out high research quality. The UM includes 1000 students preparing their PhD research in a wide range of specialties: Pharmaceutical, fundamental Sciences and Engineering. The UM is a member of international networks and associations; it is involved in many national and international projects such as CMCU, INSERM, TEMPUS, ERASMUS MUNDUS, ERASMUS PLUS. The UM has taken part in numerous and successful transnational partnership. This openness to the international dimension of the UM, is illustrated by its cooperation policy regarding research and by its significant effort in implementation of mobility projects for students, academic staff and researchers. UM comprises 9 higher institutes, 2 higher schools and 5 faculties. They offer a wide range of courses: Biotechnology and Biology, Mathematics and Computer Science, Engineering and Technology, Chemistry, Physics, Clinical Medicine, Dental medecine, Pharmaceutical studies, Management,



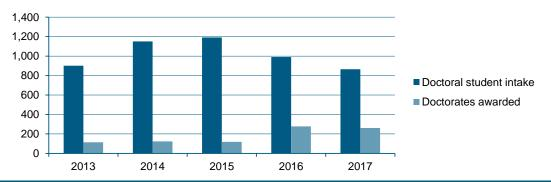
#### **ACADEMIC & RESEARCH STAFF**



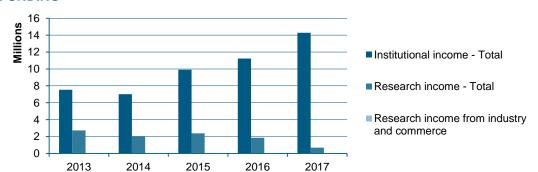
#### **TOTAL NUMBER OF STUDENTS**



#### **DOCTORAL STUDENT INTAKE / OUTPUT**



#### **FUNDING**





## **INSTITUTIONAL INDICATORS**

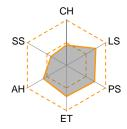
	2013	2014	2015	2016	2017
Academic Staff	1,787	1,792	1,899	1,867	2,051
- who are of international origin	9	7	7	4	5
- who are women	800	799	886	877	963
Research Staff	0	0	0	0	0
Total number of students	26,098	24,724	23,637	21,267	19,973
- who are of international origin	204	202	207	222	294
- who are women	16,975	16,383	15,812	14,502	13,667
Undergraduate student intake	5,899	5,799	5,500	3,937	4,806
Undergraduate degrees awarded	4,358	3,668	3,462	3,558	3,198
Master or equivalent student intake	685	614	608	597	531
Master's degrees awarded	592	472	410	397	367
Doctoral students admitted	901	1,150	1,191	991	865
Doctorates awarded	115	124	119	278	261
Institutional income	7,535,088	7,021,443	9,908,069	11,234,243	14,291,332
Research income	2,725,000	2,055,000	2,373,000	1,851,000	689,750
- Research income from industry and commerce	27,250	10,000	0	0	0



#### **SUBJECT SPECIFIC DATA - TEACHING AND INSTITUTIONAL**

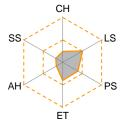
#### Academic staff / students

СН	Clinical, pre-clinical & health	43
LS	Life sciences	73
PS	Physical sciences	70
ΕT	Engineering & technology	67
АН	Arts & humanities	57
SS	Social sciences	37



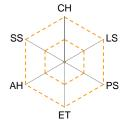
#### Doctoral degrees awarded / academic staff

СН	Clinical, pre-clinical & health	22
LS	Life sciences	49
PS	Physical sciences	37
ET	Engineering & technology	38
АН	Arts & humanities	15
SS	Social sciences	16



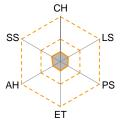
#### **Teaching reputation**

СН	Clinical, pre-clinical & health	0
LS	Life sciences	0
PS	Physical sciences	0
ΕT	Engineering & technology	0
АН	Arts & humanities	0
SS	Social sciences	0



#### Academic staff - international / academic staff

СН	Clinical, pre-clinical & health	20
LS	Life sciences	18
PS	Physical sciences	17
ΕT	Engineering & technology	19
АН	Arts & humanities	17
SS	Social sciences	21



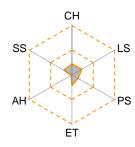
Where tables and graphs display blanks, either the university has not supplied data or a score was removed due to being highly anomalous.



#### **SUBJECT SPECIFIC DATA - RESEARCH & CITATION IMPACT**

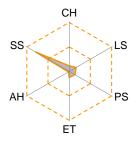
#### Papers / academic and research staff

СН	Clinical, pre-clinical & health	20
LS	Life sciences	21
PS	Physical sciences	12
ΕT	Engineering & technology	20
АН	Arts & humanities	
SS	Social sciences	17



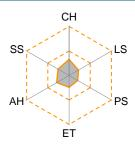
#### **Normalized Citation Impact (country adjusted)**

СН	Clinical, pre-clinical & health	9
LS	Life sciences	14
PS	Physical sciences	12
ΕT	Engineering & technology	11
АН	Arts & humanities	
SS	Social sciences	77



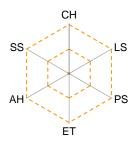
#### Research income / academic staff

СН	Clinical, pre-clinical & health	31
LS	Life sciences	20
PS	Physical sciences	19
ΕT	Engineering & technology	22
АН	Arts & humanities	27
SS	Social sciences	24



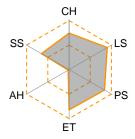
#### **Research reputation**

СН	Clinical, pre-clinical & health	0
LS	Life sciences	0
PS	Physical sciences	0
ΕT	Engineering & technology	0
АН	Arts & humanities	0
SS	Social sciences	0



#### Papers - international co-author / papers

СН	Clinical, pre-clinical & health	72
LS	Life sciences	88
PS	Physical sciences	82
ΕT	Engineering & technology	80
АН	Arts & humanities	
SS	Social sciences	63



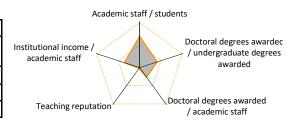
Where tables and graphs display blanks, either the university has not supplied data or a score was removed due to being highly anomalous.



## InCites<sup>™</sup> INSTITUTIONAL PROFILES INDICATORS

#### **TEACHING INDICATORS**

Academic staff / students	68
Doctoral degrees awarded / undergraduate degrees awarded	39
Doctoral degrees awarded / academic staff (normalized)	25
Teaching reputation	
Institutional income / academic staff	34



#### **RESEARCH INDICATORS**

Papers / academic and reseach staff (normalized)	14
Research income / academic staff (normalized)	22
Research reputation	
Normalized Citation Impact (country adjusted)	



#### **INDUSTRY INDICATORS**

Research income from industry / academic staff	31
Industrial co-authorships *	N/A

#### INTERNATIONAL OUTLOOK INDICATORS

Academic staff - international / academic staff	18
Students - international / students	14
Papers - international co-author / papers	87



Note: Values and scale on tables and diagrams are cumulative probability scores, representing your institution's place compared to other institutions. Dotted line on the diagram represents a cumulative probability of 50 i.e. the median value. Maximum value is 100.



#### **SUMMARY**

We hope you find this report informative and look forward to many years of collaboration to improve our multidimensional approach to institution profiling, data validation, and qualitative assessment. For over half a century, Clarivate Analytics, formerly the IP & Science business of Thomson Reuters has pioneered the world of citation indexing and analysis. All of our analytics tools and services are underpinned by the gold standard citation data in the *Web of Science*. We are therefore uniquely positioned to help you and your institution make informed decisions about current and future research and organizational strategies. We look forward to continuing our partnership with you and welcome any feedback you may have.

The data presented in this report represent just a fraction of what you can obtain when you subscribe to *InCites*, the web-based evaluation tool. The *InCites* platform enables you to access data alongside both article-level and aggregated data and metrics to assess the impact and influence of people, departments, institutions, regions, and publications within the broader research ecosystem.

*InCites* allows you to objectively and accurately assess the return on your research investments and activities. Starting with a foundation of trusted *Web of Science* data, you can create visually impactful reports to help:

- **Develop** a clear picture of the research activity at your organization—an indicator of future success
- Measure and benchmark the research performance of your people, programs and peers to properly allocate funding and attract new talent
- **Facilitate** collaborations that advance your strategic goals and support internal review, reporting and promotional processes



#### **WHO WE ARE**

Web of Science Group is the information and technology provider for the global scientific research community, supporting over 95% of the world's top research institutions, multiple governments and national research agencies. Web of Science data is editorially selective, publisher neutral and has been consistently structured since 1950, resulting in our unparalleled data structure. Nearly 10 million researchers at more than 7,000 leading research organizations across the world rely on Web of Science Group to inform and guide research execution, evaluation and planning.

If you have any questions about this report please contact
Clarivate Analytics
1500 Spring Garden Street, 4th Floor
Philadelphia, PA 19130
T/ +1 215 823 1752



