

2016 PROFILE

# GLOBAL INSTITUTIONAL PROFILES PROJECT

UNIVERSITY OF MONASTIR

Thank you for your continued participation and support of the Global Institutional Profiles Project!

#### INTRODUCTION

The Global Institutional Profiles Project creates accurate and comprehensive profiles of research institutions around the world.

With reliable and objective data on each institution, users of the data in these profiles and elsewhere are better equipped to:

- Validate and quantify executive and strategic decisions
- · Support marketing, publicity and other promotional efforts
- Supplement rankings and other assessment initiatives with additional indicators of excellence

By working closely with a multitude of personnel from universities and other related institutions around the world, we have been able to create the richest, clearest profiles to date—portraits of facts and figures on research activity, funding, students, and staff, supported by verifiable indicators from Clarivate Analytics.

#### **ABOUT THE REPORT**

This Profile supplements the Institutional Profiles data available in  $InCites^{TM}$  and is provided to organizations contributing to the institutional profiles project. It is based on data from three main sources: data provided by the institution directly to Clarivate Analytics data on the institution's publications and citations from Web of  $Science^{TM}$ ; and the results of the annual Academic Reputation Survey.

For more information please see: http://ip-science.thomsonreuters.com/globalprofilesproject/

Clarivate Analytics has conducted extensive validation of the data and applied powerful analytical techniques to interpret and present the data in a meaningful way.

This Profile and all data included herein may be used as a promotional and/or marketing device, as a management tool to be shared internally with colleagues for purposes of evaluation, or to provide institutional research executives with information on research performance. The information in this report may be used to assist students or faculty in the selection of your institution. You may use this report in the following ways:

- Post it on your institution's website (see below)
- Share with administrators at other institutions
- Submit with research assessments or government and funding proposals

Please note the data tables and individual performance results are the property of Clarivate Analytics. Use of any of the information must include the following notice: "Clarivate Analytics reserves all rights to the data and data should not be extracted, republished, redistributed or used for any commercial purpose."

#### **CONTACT INFORMATION**

University of Monastir Tel: (+216) 73 462853 - 73 462907

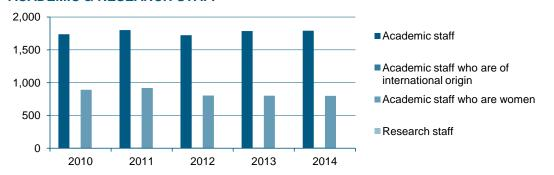
Avenue Taher Hadded B.P 56 Monastir 5000 Tunisie URL: http://www.um.rnu.tn/
Tunisia URL: http://www.um.rnu.tn/

Facebook: www.facebook.com/monastir.university LinkedIn: https://www.linkedin.com/edu/school?id=17308

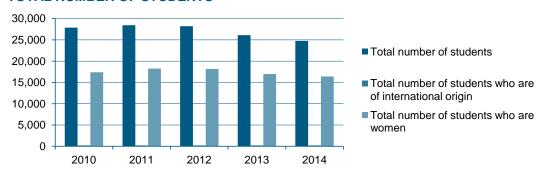
#### **BRIEF DESCRIPTION**

The University of Monastir (UM) is a public institute of high education. It was founded in 2004 (according to "décret n° 2102 de l'année 2004". The UM has about 24000 students, 2000 academic lecturers, and 1000 administrative and support staff. It offers many programs from a wide range of subjects at undergraduate and postgraduate levels. The main activities of UM are related to higher education learning and research in many fields. It counts about 47 research structures, research and 4 doctoral schools which carry out high research quality. UM includes many students preparing their PhD research in a wide range of specialties: Pharmaceutical, fundamental Sciences and Engineering. UM is a member of international networks and associations; it is involved in a many national and international projects such as CMCU, INSERM, TEMPUS, ERASMUS MUNDUS, Erasmus+, H2020. The UM has taken part in numerous and successful transnational partnership. This openness to the international dimension of the UM, is illustrated by its cooperation policy regarding research and by its significant effort in implementation of mobility projects for students, academic

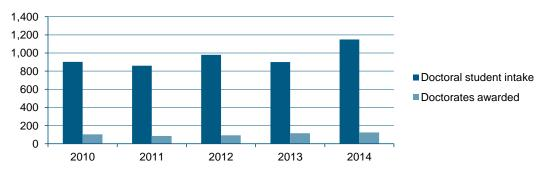
#### **ACADEMIC & RESEARCH STAFF**



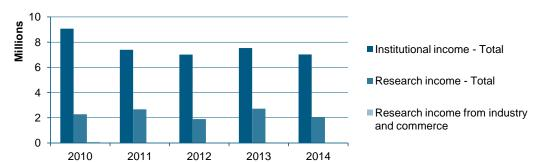
#### **TOTAL NUMBER OF STUDENTS**



#### **DOCTORAL STUDENT INTAKE / OUTPUT**



#### **FUNDING**



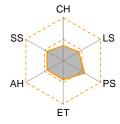
#### **INSTITUTIONAL INDICATORS**

	2010	2011	2012	2013	2014
Academic Staff	1,738	1,801	1,723	1,787	1,792
<ul> <li>who are of international origin</li> </ul>	6	7	7	9	7
- who are women	891	917	804	800	799
Research Staff	0	0	0	0	0
Total number of students	27,845	28,419	28,189	26,098	24,724
<ul> <li>who are of international origin</li> </ul>	211	202	197	204	202
- who are women	17,377	18,227	18,161	16,975	16,383
Undergraduate student intake	7,152	7,335	6,880	5,899	5,799
Undergraduate degrees awarded	6,033	4,683	4,475	4,358	3,668
Master or equivalent student intake	1,037	1,366	1,175	685	614
Master's degrees awarded	393	471	726	592	472
Doctoral students admitted	902	860	979	901	1,150
Doctorates awarded	102	85	93	115	124
Institutional income	9,073,343	7,395,386	7,008,525	7,535,088	7,021,443
Research income	2,272,500	2,674,000	1,891,000	2,725,000	2,055,000
- Research income from industry and commerce	71,522	0	0	27,250	10,000

#### SUBJECT SPECIFIC DATA - TEACHING AND INSTITUTIONAL

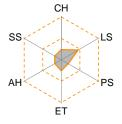
#### Academic staff / students

СН	Clinical, pre-clinical & health	33
LS	Life sciences	39
PS	Physical sciences	55
ΕT	Engineering & technology	42
АН	Arts & humanities	41
SS	Social sciences	42



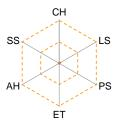
#### Doctoral degrees awarded / academic staff

Clinical, pre-clinical & health	22
Life sciences	44
Physical sciences	17
Engineering & technology	24
Arts & humanities	16
Social sciences	16
	Clinical, pre-clinical & health Life sciences Physical sciences Engineering & technology Arts & humanities Social sciences



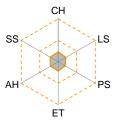
#### **Teaching reputation**

СН	Clinical, pre-clinical & health	0
LS	Life sciences	2
PS	Physical sciences	0
ΕT	Engineering & technology	0
ΑН	Arts & humanities	0
SS	Social sciences	0



#### Academic staff - international / academic staff

СН	Clinical, pre-clinical & health	21
LS	Life sciences	18
PS	Physical sciences	17
ΕT	Engineering & technology	20
ΑН	Arts & humanities	19
SS	Social sciences	20

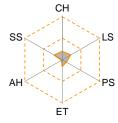


Where tables and graphs display blanks, either the university has not supplied data or a score was removed due to being highly anomalous.

#### SUBJECT SPECIFIC DATA - RESEARCH & CITATION IMPACT

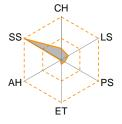
#### Papers / academic and research staff

СН	Clinical, pre-clinical & health	18
LS	Life sciences	20
PS	Physical sciences	9
ΕT	Engineering & technology	13
ΑН	Arts & humanities	0
SS	Social sciences	20



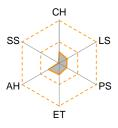
#### Normalized Citation Impact (country adjusted)

СН	Clinical, pre-clinical & health	24
LS	Life sciences	17
PS	Physical sciences	8
ΕT	Engineering & technology	8
АН	Arts & humanities	
SS	Social sciences	95



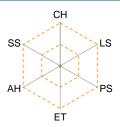
#### Research income / academic staff

СН	Clinical, pre-clinical & health	24
LS	Life sciences	19
PS	Physical sciences	18
ΕT	Engineering & technology	25
АН	Arts & humanities	27
SS	Social sciences	



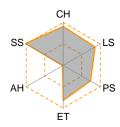
#### Research reputation

СН	Clinical, pre-clinical & health	0
LS	Life sciences	0
PS	Physical sciences	0
ΕT	Engineering & technology	2
ΑН	Arts & humanities	0
SS	Social sciences	0



#### Papers - international co-author / papers

СН	Clinical, pre-clinical & health	89
LS	Life sciences	84
PS	Physical sciences	71
ΕT	Engineering & technology	80
АН	Arts & humanities	
SS	Social sciences	100

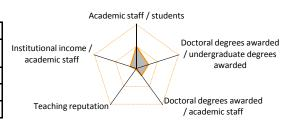


Where tables and graphs display blanks, either the university has not supplied data or a score was removed due to being highly anomalous.

### InCites<sup>™</sup> INSTITUTIONAL PROFILES INDICATORS


#### **TEACHING INDICATORS**

Academic staff / students	48
Doctoral degrees awarded / undergraduate degrees awarded	27
Doctoral degrees awarded / academic staff	18
Teaching reputation	0
Institutional income / academic staff	13



#### **RESEARCH INDICATORS**

Papers / academic and reseach staff (normalized)	11
Research income / academic staff (normalized)	19
Research reputation	0
Normalized Citation Impact (country adjusted)	



#### **INDUSTRY INDICATORS**

Research income from industry / academic staff	28
Industrial co-authorships *	N/A

#### INTERNATIONAL OUTLOOK INDICATORS

Academic staff - international / academic staff	19
Students - international / students	14
Papers - international co-author / papers	85



Note: Values and scale on tables and diagrams are cumulative probability scores, representing your institution's place compared to other institutions. Dotted line on the diagram represents a cumulative probability of 50 i.e. the median value. Maximum value is 100.

#### **SUMMARY**

We hope you find this report informative and look forward to many years of collaboration to improve our multidimensional approach to institution profiling, data validation, and qualitative assessment. For over half a century, Clarivate Analytics, formerly the IP & Science business of Thomson Reuters has pioneered the world of citation indexing and analysis. All of our analytics tools and services are underpinned by the gold standard citation data in the *Web of Science*. We are therefore uniquely positioned to help you and your institution make informed decisions about current and future research and organizational strategies. We look forward to continuing our partnership with you and welcome any feedback you may have.

The data presented in this report represent just a fraction of what you can obtain when you subscribe to *InCites*, the web-based evaluation tool. The *InCites* platform enables you to access data alongside both article-level and aggregated data and metrics to assess the impact and influence of people, departments, institutions, regions, and publications within the broader research ecosystem.

*InCites* allows you to objectively and accurately assess the return on your research investments and activities. Starting with a foundation of trusted *Web of Science* data, you can create visually impactful reports to help:

- Develop a clear picture of the research activity at your organization—an indicator of future success
- Measure and benchmark the research performance of your people, programs and peers to properly allocate funding and attract new talent
- Facilitate collaborations that advance your strategic goals and support internal review, reporting and promotional processes

#### WHO WE ARE

Clarivate<sup>™</sup> Analytics accelerates the pace of innovation by providing trusted insights and analytics to customers around the world, enabling them to discover, protect and commercialize new ideas, faster. Formerly the Intellectual Property and Science business of Thomson Reuters, we've been assisting our customers for over 60 years. Now as an independent company with over 4,000 employees, operating in more than 100 countries around the world, we remain expert, objective and agile. For more information, please visit us at <u>Clarivate.com</u>.

If you have any questions about this report please contact Clarivate Analytics 1500 Spring Garden Street, 4th Floor Philadelphia, PA 19130 T/+1 215 823 1752

E/science.profilesproject@thomsonreuters.com